NET HORSEPOWER 79 kW **105 HP** @ 2200 rpm

OPERATING WEIGHT D39EX-22: 9450 kg **20,834 lb**

D39PX-22: 9890 kg **21,804 lb**

D 39

CRAWLER

DOZER

KOMATSU[®]

D39EX-22 D39PX-22 With Hydrostatic Transmission (HST)



Photos may include optional equipment

WALK-AROUND

The D39-22 is the next addition to an all new HST dozer line based on the D51-22 design concepts. Some of these concepts include Super-slant nose, large mid-mount cab, and durable construction.

All-around Visibility

- Super-slant nose design
- Cab-forward design
- Integrated ROPS/FOPS (Level 2)

Increased Productivity

- · Highest HP in its class
- Electronically-controlled hydraulically-driven fan
- Rigid track frame with in-shoe final drive
- High capacity Power Angle Tilt dozer blade
- · Adjustable blade pitch

Easy Operation/Increased Operator Comfort

- Hydrostatic Transmission (HST) with electronic control
- Palm Command Control System (PCCS)
- New cab damper mounting system
- Large and quiet pressurized cab (optional)

Improved Durability

- Large undercarriage components
- Heavy-plate steel used throughout
- Dozer frame with steel casting
- Strong modular design
- · New heavy duty HST components

Easy Maintenance

- Electronic monitor panel with onboard diagnostics
- Rear-mount radiator with swing-up electronically-controlled hydraulically-driven fan

15

CHOILS

- Ground-level daily service checks
- KOMTRAX®

KØMTRAX

KOMTRAX equipped machines can send location, SMR and operation maps to a secure website utilizing wireless technology. Machines also relay error codes, cautions, maintenance items, fuel levels, and much more.



CRAWLER **D**OZER

NET HORSEPOWER 79 kW **105 HP** @ 2200 rpm

OPERATING WEIGHT D39EX-22: 9450 kg 20,834 lb D39PX-22: 9890 kg 21,804 lb



Photos may include optional equipment

Great visibility ru


Unrivaled blade visibility

Just like the D51EX/PX-22, the D39EX/PX-22 incorporates Komatsu's **super-slant nose** design. Komatsu's innovative design provides excellent blade visibility for improved machine control and increased efficiency and productivity.



D39-22 CRAWLER **D**OZER

OPERATOR COMFORT

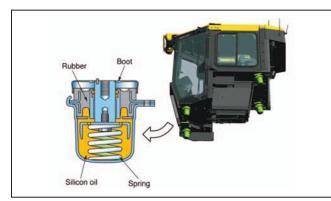


HST with electronic control

The D39 is equipped with a Komatsu-designed Hydrostatic Transmission (HST), similar to the D51, that allows for Quick-Shift (3 speed) or variable (20 speed) selection. The HST consists of dual-path closed-circuits with two variable displacement piston pumps and two variable displacement travel motors. Hydrostatic steering eliminates steering clutches and brakes, providing smooth powerful turns. Fully electronic control provides automatic shifting and enables smooth operation. Engine speed is controlled using an electronic fuel control dial.

Comfortable ride with cab damper mounting

The D39 shares the same roomy cab as the D51 using a cab damper system that provides excellent shock and vibration absorption which conventional mounting systems are unable to match. The silicon oil filled cab damper mount helps to isolate the cab from the machine body, suppressing vibration and providing a quiet, comfortable operating environment.



Palm command Proportional Pressure Control (PPC)

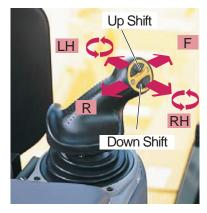
PPC-controlled palm command joystick provides blade control. Combined with the highly reliable Komatsu hydraulic system, precise control is the result.

Closed-center Load Sensing System (CLSS) hydraulic system

With CLSS hydraulics, blade lever stroke is directly proportional to blade speed, regardless of the load and travel speed. This results in superb fine controllability.

Palm Command Control System (PCCS)


The low-effort, ergonomic PCCS joystick controls all directional movements including machine travel speed as well as counter-rotation.



D39-22

CRAWLER **D**OZER

DURABILITY FEATURES



Heavy-duty undercarriage

Large links, large bushing diameters, and wide sprocket teeth extend undercarriage life.



Durable and reliable main frame

Komatsu welds the track frames to the main frame with large connecting bars and weldments, providing the ideal stiffness required in a finish crawler dozer.

The track frame is made of a solid one-piece design, reducing maintenance costs compared to designs that use multiple pieces and bolt-on covers.

Modular design

Just like the D51, one of the design goals behind the creation of the D39 was to manufacture a more durable machine. This was achieved by reducing component complexity and using a strong modular design for increased serviceability and durability.



One-piece nose guard


Simplified high-rigidity structure with thicker plates reduces vibration and noise.

Strong and reliable drive train

The HST pump and drive motors have been increased in size to complement the increased engine horsepower. This provides a strong and durable drive train that is designed to last. This system utilizes a new high efficiency filter and hydraulic tank cap. The cap now has a separate breather to minimize contaminants in the system.

D39-22 CRAWLER **D**OZER

PRODUCTIVITY FEATURES



Long track-on-ground and rigid track frame

Long track-on-ground, rigid track frame improves machine final grading performance.

Adjustable pitch PAT blade

Blade pitch angle can be easily adjusted by changing the length of the pitch rod on the top of the blade. This enables maximum job efficiency in various material and ground conditions.



Cology & economy - technology 3 technology to create a high performance engine without sacrificing power or productivity.

Fuel efficient electronic controlled engine

The Komatsu SAA4D107E-1 engine delivers a net output of 79 kW **105 HP** at 2200 rpm. The powerful Komatsu engine incorporated into the D39-22 makes this dozer fuel efficient and the logical choice in both grading and dozing operations. The engine is turbocharged and features direct fuel injection and air-to-air aftercooling to maximize power, fuel efficiency, and emission compliance. To minimize noise and vibration, the engine is iso-mounted to the main frame.

Hydrostatic Transmission (HST) control system

The HST controller monitors engine output and work equipment/travel load. It controls HST pump and motor displacement to provide the optimum speed and drawbar pull. Power to both tracks during turns and counter-rotation makes the D39 extremely maneuverable.

Hydraulically-driven cooling fan

The engine cooling fan rotation speed and direction is electronically controlled. The fan rotation speed depends on engine coolant and hydraulic oil temperatures; the higher the temperature, the higher the fan speed. This system increases fuel efficiency, reduces operating noise levels, and requires less horsepower than a belt-driven fan. Additionally, cool ambient air is pulled in through perforations in the rear access doors adding to its cooling efficiency.

D39-22

CRAWLER **D**OZER

MAINTENANCE FEATURES

Hydraulically-driven swing-up fan

The D39-22 utilizes a swing-up fan with a gas strut-assisted lift locking system to provide easy access to the (side-byside) radiator, oil cooler, and charge air cooler. The swing-up feature makes it easier to access cooling cores. The hydraulic fan has a "cleaning" mode. The fan rotates in the reverse direction and helps to clear off objects in front of the cooling areas. The fan is protected by thick steel louvers and an additional fan screen for added durability.



New monitor with self-diagnostic function

The monitor system provides critical information about the machine. It provides operating condition status and notifies the operator with a lamp and buzzer when an abnormality occurs. In addition, fault codes are indicated to aid troubleshooting and help reduce machine downtime. Service reminders for fluids and filters are also indicated. KOMTRAX adds a valuable dimension to troubleshooting and maintenance.



Daily checks

All daily checks can be performed efficiently at ground level from the left side of the machine.



Adjustment-free parking disc brake

An adjustment-free spring-applied hydraulic-release wet parking brake is located in each final drive. Dynamic HST braking is used until the machine stops moving, then the parking brake engages, minimizing wear.

Easy engine oil drain

Changing the engine oil is easy with a strategically mounted access cover and remote drain hose. There is no need to crawl under the machine to drain the engine oil.

Towing hitch

The optional hitch extends past the track to allow maximum angle when towing.



Specifications



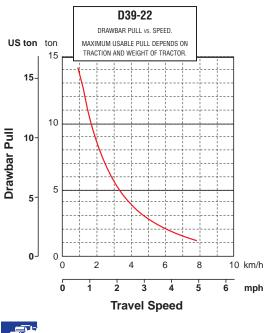
Model Komatsu SAA4D107E-1* Type 4-cycle, water-cooled, direct injection Aspiration Turbocharged, air-to-air aftercooled Number of cylinders 4
Bore x stroke
Piston displacement 4.46 ltr 272 in ³
Governor All-speed, electronic
Horsepower
SAE J1995 Gross 80 kW 107 HP
ISO 9249 / SAE J1349 Net 79 kW 105 HP
Hydraulic fan at maximum speed Net 71 kW 95 HP
Rated rpm 2200 rpm
Fan drive type Hydraulic (reversible for cleaning)
Lubrication system
Method

*EPA Tier 3 emissions certified

HYDROSTATIC TRANSMISSION

Dual-path, hydrostatic transmission provides infinite speed changes up to 8.5 km/h **5.3 mph**. The variable capacity travel motors allow the operator to select the optimum speed to match specific jobs. Travel control lock lever and neutral switch.

Travel speed (quick shift mode)	Forward	Reverse
1st	0–3.4 km/h 0–2.1 mph	0–4.1 km/h 0–2.5 mph
2nd	0–5.6 km/h 0–3.5 mph	0–6.5 km/h 0–4.0 mph
3rd	0–8.5 km/h 0–5.3 mph	0–8.5 km/h 0–5.3 mph
Travel speed (variable mode)	Forward	Reverse
	0–8.5 km/h 0–5.3 mph	0–8.5 km/h 0–5.3 mph





Two-stage planetary gear integrated into axial piston travel motors. Compact in-shoe mount reduces risk of damage by debris.



STEERING

Palm Command Control System (PCCS) joystick control for all directional movements. Pushing the joystick forward results in forward machine travel, while pulling it rearward reverses the machine. Simply tilt the joystick to the left or right to make a turn. Tilting the joystick fully to the left or right activates counter-rotation. Hydrostatic Transmission (HST) eliminates steering clutches and brakes, providing smooth powerful turns. Fully electronic control enables smooth control. The PCCS utilizes shift buttons to increase and decrease speed.

Minimum turning radius:

	 7'3"
D39PX-22	 7'10"

As measured by track marks on the ground at pivot turn.



Suspension	Rigid track frame
Track roller frame	Solid one-piece, thick steel,
	durable construction
Rollers and idlers	Lubricated track rollers

Lubricated tracks

Unique seals minimize the entry of foreign abrasive material into pin to bushing clearances to provide extended service life. Track tension is easily adjusted with a grease gun.

	D39EX-22	D39PX-22
Number of track rollers (each side)	6	6
Type of shoes (standard)	Single grouser	Single grouser
Number of shoes (each side)	39	39
Grouser height	53 mm 2.1"	53 mm 2.1"
Shoe width (standard)	460 mm 18.1"	635 mm 25.0"
Ground contact area	21710 cm ² 3,365 in ²	29970 cm ² 4,645 in ²
Ground pressure (with dozer, ROPS cab)	42.7 kPa 0.44 kgf/cm ² 6.19 psi	32.3 kPa 0.33 kgf/cm ² 4.69 psi
Track gauge	1650 mm 5'5"	1790 mm 5'10"
Length of track on ground	2360 mm 7'9"	2360 mm 7'9"

Coolant	6.1 U.S. gal
Fuel tank 195 ltr	51.5 U.S. gal
Engine oil	4.0 U.S. gal
Hydraulic tank 60 ltr	15.9 U.S. gal
Final drive (each side)	0.9 U.S. gal

Ś

e

Tractor weight:

Including ROPS canopy or cab, rated capacity of lubricant, coolant, full fuel tank, operator, and standard equipment.

D39EX-22 (ROPS canopy)
D39PX-22 (ROPS canopy)
D39EX-22 (ROPS cab)
D39PX-22 (ROPS cab)

Operating weight:

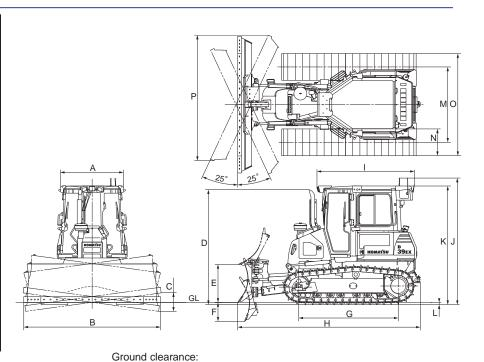
Including PAT dozer, ROPS canopy or cab, operator, standard

quipment, rated capacity of lubricant, coolant, and full fuel tank.	
D39EX-22 (ROPS canopy)	
D39PX-22 (ROPS canopy)	
D39EX-22 (ROPS cab)	
D39PX-22 (ROPS cab)	

D39-22

DIMENSIONS

	D39EX-22		D39PX-	22
Α	1280 mm	4'2"	1280 mm	4'2"
В	2710 mm	8'11"	3250 mm	10'8"
В*	_		2980 mm	9'9"
С	370 mm	1'3"	445 mm	1'5"
C*	_		405 mm	1'4"
D	2730 mm	8'11"	2730 mm	8'11"
Е	900 mm	2'11"	900 mm	2'11"
F	450 mm	1'6"	450 mm	1'6"
G	2360 mm	7'9"	2360 mm	7'9"
Н	4335 mm	14'3"	4335 mm	14'3"
Ι	2245 mm	7'4"	2245 mm	7'4"
J	3015 mm	9'11"	3015 mm	9'11"
J**	2850 mm	9'4"	2850 mm	9'4"
Κ	2835 mm	9'4"	2835 mm	9'4"
L	53 mm	2.1"	53 mm	2.1"
Μ	1650 mm	5'5"	1790 mm	5'10"
Ν	460 mm	1'6"	635 mm	2'1"
0	2110 mm	6'11"	2425 mm	7'11"
Ρ	2490 mm	8'2"	2980 mm	9'9"
P*			2750 mm	9'0"



Narrow blade for D39PX-22 **

For ROPS Canopy



HYDRAULIC SYSTEM

Closed-center Load Sensing System (CLSS) designed for precise and responsive control and for efficient simultaneous operation.

Hydraulic control unit:

All spool control valves externally mounted remote to the hydraulic tank. Piston-type hydraulic pump with capacity (discharge flow) of 99 ltr/min 26.2 U.S. gal/min at rated engine rpm.

Hydraulic cylinders Double-acting, piston type

	Number of cylinders	Bor	e
Blade lift	2	75 mm	2.95"
Blade tilt	1	90 mm	3.54"
Blade angle	2	80 mm	3.15"
Blade pitch	1 adjustable linkage		

Hydraulic oil capacity (refilling):

Control valves:

D39EX-22

3-spool control valve for power angle tilt dozer.

Positions:

Positions:

Blade lift	. Raise, hold, lower, and float
Blade tilt	Right, hold, and left
Blade angle	Right, hold, and left

Note: Includes one additional spool for fan control.

Additional control valve required for ripper.

Ripper lift Raise, hold and lower

DOZER EQUIPMENT

Use of high tensile strength steel in moldboard for strengthened blade construction.

	Overall Length	Blade	Blade	Maximum Lift	Maximum Drop	Maximum Tilt	Blade
	With Dozer*	Capacity (SAE)	Width x Height	Above Ground	Below Ground	Adjustment	Angle
D39EX-22 PAT	4335 mm	2.21 m³	2710 mm x 980 mm	900 mm	450 mm	370 mm	25°
Standard Blade	14'3 "	2.89 yd 3	8'11" x 3'3"	2'11"	1'6"	1'3"	
D39PX-22 PAT	4335 mm	2.30 m ³	3250 mm x 910 mm	900 mm	450 mm	440 mm	25°
Standard Blade	14'3 "	3.00 yd³	10'8" x 3'0"	2'11"	1'6"	1'5 "	
D39PX-22 PAT	4335 mm	2.08 m³	2980 mm x 910 mm	900 mm	450 mm	405 mm	25°
Narrow Blade	14'3 "	2.72 yd ³	9'9" x 3'0"	2'11"	1'6"	1'4 "	
	* Including hitch				•		

385 mm 15.2"

STANDARD EQUIPMENT FOR BASE MACHINE

ENGINE AND RELATED ITEMS

- Air cleaner, dry, double element type with caution lamp on monitor
- Decelerator pedal
- Engine, KOMATSU SAA4D107E-1, net output of 79 kW 105 HP direct injection, turbocharged, air-to-air aftercooler, EPA Tier 3 emissions certified
- · Fan, hydraulic driven, electronic control, reversible for cleaning
- Fuel pre-filter (10 micron) and fuel filter (2 micron)
- Grid heater
- · Intake pipe with precleaner
- Radiator mask grid
- Radiator reserve tank
- · Water separator

ELECTRIC SYSTEM

- Alternator, 35 amp (24 V)
- Back-up alarm
- Batteries, large capacity 92 Ah
- Starting motor, 5.5 kW

POWER TRAIN AND CONTROLS

- · Brake pedal
- · Counter rotation
- · Electronically controlled Hydrostatic Transmission (HST) with Quick-shift and variable speed settings
- Palm Command Control System (PCCS) with electronic control for travel control
- Reverse speed presets

OPTIONAL EQUIPMENT

TRACK SHOE ASSEMBLY WITH SEALED

- AND LUBRICATED LINK ASSEMBLY
- D39EX-22
- 510 mm 20" single grouser
- D39PX-22
 - 700 mm 27.5" swamp grouser

TRACK RAIL ASSEMBLY WITH **ABRASION RESISTANT (AR) BUSHINGS** AND SEALED AND LUBRICATED LINK ASSEMBLY

- D39EX-22
 - 460 mm 18.1" single grouser, HD link with AR bushings
 - 510 mm 20" single grouser, HD link with AR bushings
- D39PX-22
 - 635 mm 25.0" single grouser, HD link with AR bushings

- 700 mm 27.5" single grouser, HD link with AR bushings

DOZER ASSEMBLY

• Variable pitch, power angle tilt dozer assembly, inside arms EX: 2710 mm 8' 11" width blade PX: 2980 mm 9' 9" width narrow blade PX: 3250 mm 10' 8" width blade

TRACK ROLLER GUARDS

· Track roller guards, full length

- HITCH
- · Standard type

ELECTRIC SYSTEM

Alternator, 60 amp (24 V)

REAR EQUIPMENT AND HYDRAULICS

- Ripper, multi-shank (D39EX-22 only)
- · Rear, hydraulics

©2008 Komatsu America Corp.

Printed in USA

D03(5M)C

3/08 (EV-1)

AESS769-00



- Sprockets, bolt-on, solid type Track roller guards, end sections
- Track shoe assembly w/sealed and lubricated link assembly:
- -D39EX-22: 460 mm 18.1" single grouser shoes
- -D39PX-22: 635 mm 25.0" single grouser shoes

GUARDS AND COVERS

UNDERCARRIAGE

Idler

- · Crankcase guard and underguard
- Engine hood and side panels
- ROPS/FOPS*
- Sprocket inner guard

OPERATOR ENVIRONMENT

- Seat, suspension type
- Electronic monitor panel with on-board diagnostics
- Foot rests, high mounted
- Horn
- Seat belt, 76 mm 3" wide retractable

HYDRAULICS AND CONTROLS

- Accumulator for Proportional Pressure Control (PPC)
- Hydraulics for PAT dozer
- Palm Command Control System (PCCS) with Proportional Pressure Control (PPC) for blade control

VANDALISM PROTECTION

- Filler cap locks and cover locks
- Instrument panel lock and cover (canopy only)

OTHER STANDARD EQUIPMENT

- · Grease gun holder
- High altitude arrangement (no fuel adjustment up to 2300 m 7,546 ft)
- KOMTRAX® function Level 2
- Lighting package (3 front, 1 rear cab/canopy)

* ROPS cab or ROPS canopy must be ordered for

ROPS/FOPS meets all OSHA/MSHA standards

Dozer assembly and rear-mounted equipment are

all machines. Cab and canopy FOPS Level 2.

and regulations criteria.

ROPS CANOPY

ROPS CAB

power port)

Lunchbox holder

not included in base machine price.

ROPS canopy with lower heater

ROPS cab (includes air conditioner with

heater, defroster, pressurizer, cup holder,

lunchbox holder, radio, AM/FM, cassette,

cigarette lighter (24 V), 12 amp (12 V)

Seat, suspension type, vinyl

Seat, suspension type, vinyl

Seat, suspension type, fabric

OPERATOR ENVIRONMENT

Seat, air suspension type, fabric

Forestry guards for cab and canopy

- Marks and plates, English
- Pullhook, front