

CRAWLER DOZER



STANDARD EQUIPMENT FOR BASE MACHINE

- Air cleaner, double element with dust indicator
- Alternator, 60 ampere/24V Backup alarm
- Batteries, 140 Ah/2 x 12V
- Color monitor
- Decelerator pedal
- Engine hood
- Engine side covers, gull-wing
- Fenders
- High mount foot rests
 Hydraulic drive radiator cooling fan with clean mode
- Locks, filler caps and covers
- Muffler with curved exhaust pipe Pressure test ports for power train
- Radiator mask, heavy-duty, hinged
- Radiator reserve tank
- Rear counter weight (EX, WX with PAT)
- Rear cover
- Seat, adjustable

- Starting motor, 7.5 kW/24V
- Steering system:
 HSS (Hydrostatic Steering System)
 Track roller guard, center and end section
- Track roller guard, end sections (EX, WX)
- Track shoe assembly
 Heavy-Duty sealed and lubricated track
- 510 mm 20" single grouser shoe
- 560 mm 22" single grouser shoe (EX with PAT)
 760 mm 30" single grouser shoe
- (WX)
 760 mm 30" single grouser shoe (PX, WX with PAT)
- 915 mm 36" single grouser shoe (PX)
- Underguards: oil pan and transmission heavy-duty

- Water separator
- ROPS cab*
- Air conditioner
- Air-conditioner intake precleaner
- Cab accessories
- -12V power supply
- —Cup holder
- —Rear view mirror
- —Sun visor * Meets ISO 3471, SAE J1040 APR88 ROPS standards, and ISO 3449 FOPS standard.



- Air suspension seat with turn, high-back
 Alternator, 90 ampere/24V
 AM-FM radio
 Batteries 200 Ah/2 x 12 V
 Engit eintake precleaner
 Ergot pull begit

- Front pull hook
- Hinged underguards
 Hitch type drawbar
 Hydraulics for ripper (EX, WX)

- Light working, cab additional
 Rear view monitoring system
 ROPS canopy
 Rotary bushing link track (PLUS)
 Starting motors 11.0 kW/24 V
 Suspension seat, with high-back
- Tool kit
- Track roller guard, full length

Multi-shank ripper (for D65EX/WX):

SHOES

Models	Shoe	Additional weight	Ground contact area	Additional ground pressure to tractor
	560 mm 22" single-grouser shoe	+130 kg (+130 kg) +290 lb (+290 lb)	33375 cm² (33265 cm²) 5,173 in² (5,156 in²)	-4.5 kPa (-4.7 kPa) -0.05 kg/cm² (-0.05 kg/cm²) -0.66 psi (-0.68 psi)
D65EX	610 mm 24" single-grouser shoe	+250 kg (+260 kg) +550 lb (+570 lb)	36355 cm² (36235 cm²) 5,635 in² (5,616 in²)	-8.4 kPa (-8.5 kPa) -0.09 kg/cm² (-0.09 kg/cm²) -1.22 psi (-1.24 psi)
	660 mm 26" single-grouser shoe	+380 kg (+390 kg) +840 lb (+860 lb)	39335 cm² (39205 cm²) 6,097 in² (6,077 in²)	-11.6 kPa (-11.8 kPa) -0.12 kg/cm² (-0.12 kg/cm²) -1.68 psi (-1.72 psi)
D65PX	940 mm 37" circular-arc shoe	+30 kg +70 lb	61760 cm² 9,573 in²	-0.8 kPa -0.01 kg/cm² -0.11 psi

() ... PLUS spec.

www.Komatsu.com	Printed in Japan 200902 IP.AD.SIN (10		
KOMATSU®			

CEN00373-00

Materials and specifications are subject to change without notice **KOMATSU** is a trademark of Komatsu Ltd. Japan

KOMATSU®

D65EX-16 D65PX-16 D65WX-16

ecot3



www.Komatsu.com

Printed in Japan 200902 IP.AD.SIN (10)



D65EX/PX/WX-16 CRAWLER DOZER CRAWLER DOZER

WALK-AROUND

OUTSTANDING PRODUCTIVITY & FUEL ECONOMY

Innovative SIGMADOZER reduces digging resistance and demonstrates smooth material roll up to increase blade load.

Blade capacity **5.6 m**³ 7.3 yd³ (for EX).

5.9 m³ 7.7 yd³ (for WX). See page 4.

Automatic transmission with lockup torque converter improve fuel consumption. See page 5.

SAA6D114E turbocharged after-cooled diesel engine provides an output of **155 kW** 207 HP
with excellent productivity, while meeting EPA Tier 3 and
EU stage 3A emissions certified. See page 6.

Hydraulic drive radiator cooling

fan controlled automatically, reduces fuel consumption and operating noise levels. See page 6.

Gull-wing engine side covers

for easy and efficient engine servicing See page 9.

Blade tilt lines completely protected.

PLUS (Parallel Link Undercarriage System) provides

longer wear life and lower repair & maintenance costs with new rotating bushings and other key enhancements. See page 9.

PAT (Power Angle and Tilt Dozer) newly designed provides the ability to take on a variety applications by manually adjusting blade pitch possible. See page 8.

PCCS (Palm Command Control System)

- Electronic controlled PCCS travel control
- Hydraulic controlled PCCS blade/ripper control
- Fuel control dial
- Automatic/manual gearshift selectable mode
- Gearshift pattern preset function
- ECMV controlled transmission See page 7.

Increased-track length for EX/WX ensures outstanding grading ability and stability.

Extra-low machine profile

balance and low center of gravity.

provides excellent machine

New integrated ROPS cab includes:

- Large quiet operator environment
- Comfortable ride with new cab damper
- Excellent visibility without ROPS post
- Automatic air conditioning with high capacity
- Pressurized cab
- Adjustable armrest and suspension seat See page 8.

HSS (Hydrostatic Steering System) provides smooth, quick, and powerful control in various ground conditions.

See page 7.



Large TFT LCD monitor

 Easy-to-see and use 7" large multi-color monitor.

HORSEPOWER Gross: 155 kW 207 HP @ 1950 rpm Net: 153 kW 205 HP @ 1950 rpm

OPERATING WEIGHT

D65EX-16: **19510 kg** 43,010 lb

D65PX-16: **20990 kg** 46,270 lb

D65WX-16: 20360 kg 44,880 lb

BLADE CAPACITY

SIGMADOZER:

D65EX-16: **5.61 m³** 7.34 yd³

D65WX-16: 5.90 m3 7.72 vd3

 Can be displayed in 10 languages for global support.

TFT : Thin Film Transistor LCD : Liquid Crystal Display

See page 8.

Automatic adjusted idler support provides long life of wear plate without gap

and vibration. See page 9.

High-rigidity, simple hull frame

and monocoque track frame with pivot shaft for greater reliability. See page 9.

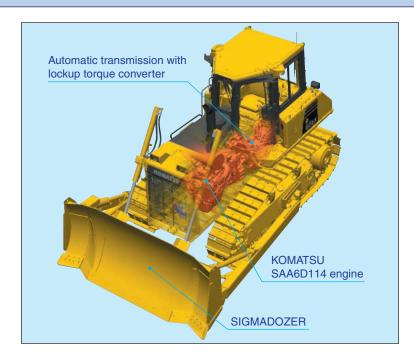
Photos may include optional equipment.

Modular power train for increased serviceability and durability. Forward mounted pivot shafts isolate final drives from blade loads. See page 9.

Wet, multiple-disc brakes eliminates brake-disc adjustments for maintenance-free operation. See page 9.

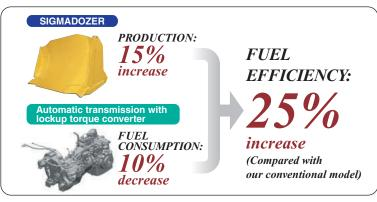
2

PRODUCTIVITY & FUEL ECONOMY FEATURES



New fuel efficient bulldozer

New D65EX/PX/WX have achieved both high levels of productivity and fuel economy through usage of SIGMADOZER and automatic transmission with lockup torque converter. SIGMADOZER developed based on completely new digging theory dramatically increases production. New transmission with high power transmission efficiency greatly reduces fuel consumption. This bulldozer significantly improves fuel efficiency compared with our conventional model.



Outstanding productivity

SIGMADOZER

Based on a completely new digging theory, SIGMADOZER dramatically improves dozing performance and increases productivity. A new frontal design concept adopted for digging and rolling up at the center of the blade increases soil holding capacity, simultaneously reducing sideway spillage. Reduced digging resistance produces smoother

Straight Tilt blade (D65-15E0)

(compared with our conventional model)

flow of earth, enabling the dozing of larger quantities of soil with less power. This is the new generation blade.

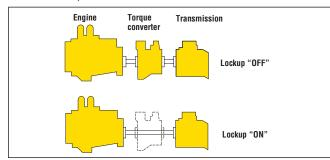
D65EX-16

Production increased by 15%

Outstanding fuel economy

Automatic transmission with lockup torque converter

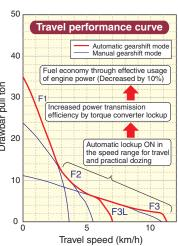
A sharp reduction in fuel consumption and greater power train efficiency is achieved by the new automatic gearshift transmission and lock up torque converter. The automatic gearshift transmission selects the optimal gear range depending on the working conditions and load placed on the machine. This means the machine is always operating at maximum efficiency. (Manual gearshift mode is selectable with a switch)



Fuel consumption decreased by 10%

(compared with our conventional model)

Lockup mechanism of the torque converter is automatically actuated to transfer engine power directly to the transmission in travelling and usual dozing speed ranges. Locking up the torque converter eliminates loss of power by 10% Because the electronically controlled engine is extremely efficient, a decrease in fuel consumption is realized while also maintaining machine power.



Automatic/manual gearshift selectable mode

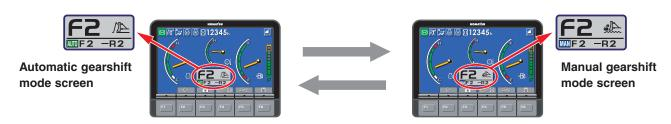
Automatic or manual gearshift modes can be selected with ease to suit the work at hand by simply pressing the switch on the multi-monitor (selection at neutral).

• Automatic gearshift mode

The mode for general dozing. When a load is applied, the gear automatically shifts down, and when the load is off, it automatically shifts up to a set maximum gear speed. This mode economizes both fuel and production where the torque converter lockup mechanism is actuated according to load, automatically selecting the optimum gear speed.

Manual gearshift mode

The mode for dozing and ripping rough ground. When loaded, the gear automatically shifts down, but does not shift up when the load is off.



Working mode

Working mode P is the mode aiming for powerful operation and large production and E mode for energy saving operation with enough power. For CO2 reduction and energy saving, the monitor panel allows for switching the working mode with ease, depending on the work at hand.

• P mode (Power mode)

With P mode, the engine outputs its full power, allowing the machine to perform the work requiring large production, heavy-load work, and uphill work.

• E mode (Economy mode)

With E mode, the engine outputs enough power for the work without delivering unnecessary power. This mode allows for energy saving operation and is suitable for the work on a ground where the machine may cause shoe slip and the work not requiring large power such as downhill dozing, leveling, light-load work, and downhill work.

SIGMADOZER (D65-16)

ECOLOGY FEATURES





Komatsu develops and produces all major components, such as engines, electronics and hydraulic components in house

With this "Komatsu Technology", and adding customer feedback, Komatsu is achieving great advancements in technology.

To achieve high levels of productivity and ecology, Komatsu developed the main components with an advanced control system.


The result is a new generation of high performance and environment friendly machines.



Engine

Fuel efficient electronic controlled engine

The Komatsu SAA6D114E engine delivers **155 kW** 207 HP at 1950 rpm. The fuel-efficient, powerful Komatsu engine makes the D65EX/PX/WX superior in both ripping and dozing operations. The engine is EPA Tier 3 and EU stage 3A emissions certified. The engine is turbocharged and features direct fuel injection and air-to-air aftercooling to maximize power, fuel efficiency and emission compliance. To minimize noise and vibration, the engine is mounted to the main frame with rubber cushions.



Hydraulic drive radiator cooling fan

The engine cooling fan rotation speed is electronically controlled. The fan rotation speed depends on engine coolant and hydraulic oil temperatures, the higher the temperature the higher the fan speed. This system increases fuel efficiency, reduces the operating noise levels and requires less horsepower than belt driven fan.

CONTROL FEATURES



Human-Machine Interface PCCS (Palm Command Control System)

Komatsu's ergonomically designed control system "PCCS" creates an operating environment with "complete operator control."

Palm command electronic controlled travel control joystick

Palm command travel joystick provides the operator with a relaxed posture and superb fine control without operator fatigue. Transmission gear shifting is

simplified with thumb push buttons



Gearshift pattern preset function

When the gearshift pattern is set to either <F1-R2>, <F2-R1>, <F2-R2>, <F2-R3L> or <F3L-R3L> in the automatic gearshift mode, the gear automatically shifts to the preset gear when the travel control joystick is set to Forward or Reverse position, reducing round trip repetition work time and operator's efforts. Gearshift pattern <F2-R3L>, <F3L-R3L> are newly added for high speed leveling operation.



gearshift mode

F1-R1 MODE

Press DOWN switch ↑ ↓ Press UP switch

F1-R2 MODE

Press DOWN switch ↑ ↓ Press UP switch

F2-R1 MODE

Press DOWN switch ↑ ↓ Press UP switch

F2-R2 MODE

Press DOWN switch ↑ ↓ Press UP switch

F2-R3 L MODE

ress DOWN switch Press UP switch

Automatic

F1-R1 MODE
Press DOWN switch Press UP switch
F1-R2 MODE
Press DOWN switch Press UP switch
F2-R1 MODE
Press DOWN switch Press UP switch
F2-R2 MODE
Press DOWN switch Press UP switch
F2-R3 MODE

gearshift mode

Manual

Palm command hydraulic controlled blade/ripper control joystick

Hydraulically-controlled palm command joystick is equipped for blade/ ripper control. Combined with the highly reliable Komatsu hydraulic system, superb control is the result.

ECMV (Electronic Controlled Modulation Valve) controlled transmission

Controller automatically adjusts each clutch engagement depending on travel conditions, providing smooth shockless clutch engagement, improved component life and operator ride comfort.

Hydrostatic Steering System—smooth, powerful turning

The engine power is transmitted to both tracks without power interruption on the inside track for smooth, powerful turns. Counter-rotation is available for minimum turning radius providing excellent maneuverability.



7

 $\mathbf{6}$

D65-16

WORKING ENVIRONMENT





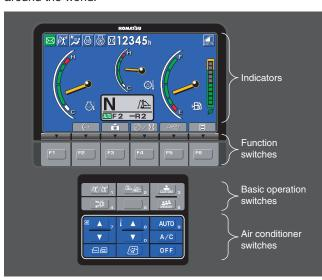
New integrated ROPS cab

A newly designed cab is integrated with ROPS according to the latest computer analysis. High rigidity and superb sealing performance sharply reduce noise and vibration for the operator and prevents dust from entering the cab. Relaxed operation in comfortable environment. In addition, side visibility is increased because external ROPS structure and posts are not required. Outstanding visibility has been achieved.

Large multi-lingual LCD color monitor

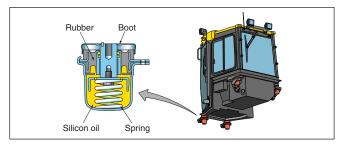
A large user-friendly color monitor enables safe, accurate and smooth work. Improved screen visibility is achieved by use of TFT liquid crystal display that can easily be read at various angles and lighting conditions. Simple and easy to operate switches. Industry first function keys facilitate multifunction operations.

Display data in 10 languages to globally support operators around the world.



Comfortable ride with cab damper mounting

The D65EX/PX/WX's cab mount uses a cab damper which provides excellent shock and vibration absorption capacity with its long stroke. Cab damper mounts soften shocks and vibration while traveling over adverse conditions, which conventional mounting systems are unable to absorb. The cab damper spring isolates the cab from the machine body, suppressing vibration and providing a quiet, comfortable operating environment.



Power angle power tilt dozer (Optional)

Power angle power tilt dozer with highly durable boxstructure dozer frame is optionally available. This dozer equipment is available for type EX, WX and PX machines, depending on ground and working conditions. The hydraulic blade angling function gives the dozer high versatility with less load spillage to the sides, facilitating land reclamation work.

MAINTENANCE FEATURES

Preventative maintenance

Preventative maintenance is the only way to ensure long service life from your equipment. That's why Komatsu designed the D65EX/PX/WX with conveniently located maintenance points to make necessary inspections and maintenance quick and easy.

Multi-monitor with troubleshooting function to prevent critical machine troubles

Various meters, gauges, and warning functions are centrally arranged on the multi-monitor. Offers ease of start-up inspection and promptly warns the operator with a lamp and buzzer if any abnormalities should occur. In addition,

countermeasures are indicated in 4 stage codes to ensure safety and prevent the machine from major problems. Replacement times for oil and filters are also indicated.



Easy radiator cleaning with hydraulic drive fan

The radiator can be cleaned by utilization of the reversible, hydraulically driven cooling fan. The fan can be reversed from inside the cab by simply turning the switch to reverse.

Oil pressure checking ports

Pressure checking ports for power train components are centralized to promote guick and simple diagnosis.

Gull-wing engine side covers

The engine side covers are gull-wing type with a gas spring, and the opening angle of the cover is further increased to facilitate engine maintenance and filter replacement.



Low maintenance costs

Parallel Link Undercarriage System (PLUS) (Optional)

Komatsu's innovative Parallel Link Undercarriage System features the rotary bushing that demonstrates high durability in any working conditions. The PLUS allows the bushing to rotate to reduce wear of it, resulting in doubled

service life of the undercarriage when compared with the conventional undercarriage. In addition, wear limits of the link and carrier roller are increased to balance with the extended service life of the bushing.



Self-adjusting idler support

Self-adjusting idler support keeps applying a constant spring force to the wear plate of the idler guide to eliminate the play of the idler, resulting in reduced noise and vibration as well as extended service life of the wear plate.

Reliable simple hull frame

Simple hull structure main frame design increases durability and reduces stress concentration at critical areas. The track frame has a large cross section and utilizes pivot shaft mounting for greater reliability.

Sealed DT connectors

Main harnesses and controller connectors are equipped with sealed DT connectors providing high reliability, as well as water and dust resistance.

Flat face O-ring seals

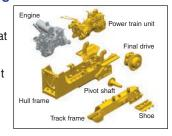
Flat face O-ring seals are used to securely seal all hydraulic hose connections and to prevent oil leakage.

Enclosed hydraulic piping

Hydraulic piping for the blade tilt cylinder is completely housed in the push arm, protecting it from damage.

Modular power train design

Power train components are sealed in a modular design that allows the components to be removed and installed without oil spillage, making servicing work clean, smooth and easy.



Maintenance free disc brakes

Wet disc brakes require less maintenance.

SPECIFICATIONS



ENGINE

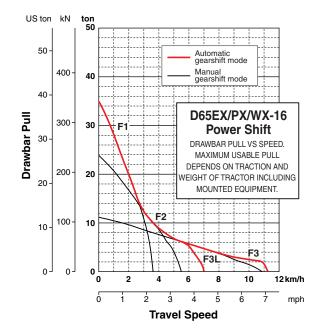
Model	cycle, water-cooled, direct injection
Number of cylinders	
Bore x stroke	. 114 mm x 135 mm 4.49" x 5.31"
Piston displacement	8.27 ltr 505 in ³
Governor	Ill-speed and mid-range, electronic
Horsepower	
SAE J1995	Gross 155 kW 207 HP
(ISO 14396	Maximum Gross 164 kW 219 HP)
ISO 9249 / SAE J1349	Net 153 kW 205 HP
Rated rpm	1950 rpm
Fan drive type	
Lubrication system	
Method	Gear pump, force lubrication
Filter	Full-flow



TORQFLOW TRANSMISSION

Komatsu TORQFLOW transmission consists of a water-cooled, 3-element, 1-stage, 2-phase, torque converter with lockup clutch, and a planetary gear, multiple-disc clutch transmission which is hydraulically actuated and force-lubricated for optimum heat dissipation. Gearshift lock lever and neutral safety switch prevent machine from accidental starts.

Travel speed	Forward	Reverse
1st	3.6 km/h 2.2 mph	4.4 km/h 2.7 mph
2nd	5.5 km/h 3.4 mph	6.6 km/h 4.1 mph
3rdL	7.2 km/h 4.5 mph	8.6 km/h 5.3 mph
3rd	11.2 km/h 7.0 mph	13.4 km/h 8.3 mph





STEERING SYSTEM

PCCS lever controls for all directional movements. Pushing the PCCS lever forward results in forward machine travel, while pulling it rearward reverses the machine. Simply tilt the PCCS lever to left to make a left turn. Tilt it to the right for a right turn.

Hydrostatic Steering System (HSS) is powered by steering planetary units and a hydraulic pump and motor. Counter-rotation turns are also available. Wet, multiple-disc, pedal-controlled service brakes are spring-actuated and hydraulically released. Gear shift lock lever also applies parking brake.

Minimum t	turning	radiu
-----------	---------	-------

D65EX-16			1.9 m 6'3"
D65EX-16 with	PAT		2.0 m 6'7"
D65PX-16			2.2 m 7'3"
D65WX-16		2	2.1 m 6'11"



UNDERCARRIAGE

Suspension	Oscillating equalizer bar and pivot shaft
Track roller frame	Monocoque, large section,
	durable construction
Rollers and idlers	Lubricated track rollers

Track shoes

Lubricated tracks. Unique seals prevent entry of foreign abrasive material into pin to bushing clearances to provide extended service life. Track tension is easily adjusted with grease gun.

		D65EX-16	D65PX-16	D65WX-16
Type of dozer		SIGMADOZER	Straight Tilt Dozer	SIGMADOZER
Number of track rollers (each side)		7	8	7
Type of shoes (standard)		Single grouser	Single grouser	Single grouser
Number of shoes (each sid	e)	42	45	42
Grouser height	mm in	65 2.6"	65 2.6"	65 2.6"
Shoe width (standard)	mm in	510 20"	915 36"	760 30"
Ground contact area	cm² in²	30395 (30295) 4,711 (4,696)	60115 (59935) 9,318 (9,290)	45295 (45145) 7,021 (6,997)
Ground pressure (tractor)	kPa kgf/cm² psi	55.2 (56.4) 0.56 (0.58) 8.01 (8.18)	30.8 (31.4) 0.31 (0.32) 4.47 (4.56)	38.7 (39.5) 0.39 (0.40) 5.61 (5.73)
Track gauge	mm ft.in	1880 6'2"	2050 6'9"	2050 6'9"
Length of track on ground	mm ft.in	2980 (2970) 9'9" (9'9")	3285 (3275) 10'9" (10'9")	2980 (2970) 9'9" (9'9")

for PAT Dozer

		D65EX-16	D65PX-16	D65WX-16
Type of dozer		Power Angle Power Tilt Dozer	Power Angle Power Tilt Dozer	Power Angle Power Tilt Dozer
Number of track rollers (ea	ch side)	7	8	7
Type of shoes (standard)		Single grouser	Single grouser	Single grouser
Number of shoes (each side)		42	45	42
Grouser height	mm in	65 2.6"	65 2.6"	65 2.6"
Shoe width (standard)	mm in	560 22"	760 30"	760 30"
Ground contact area	cm² in²	33375 (33265) 5,173 (5,156)	49930 (49780) 7,739 (7,716)	45295 (45145) 7,021 (6,997)
Ground pressure (tractor)	kPa kgf/cm² psi	52.9 (54.0) 0.54 (0.55) 7.68 (7.84)	37.0 (37.8) 0.38 (0.39) 5.38 (5.49)	40.9 (41.7) 0.42 (0.43) 5.94 (6.05)
Track gauge	mm ft.in	2050 6'9"	2230 7'4"	2230 7'4"
Length of track on ground	mm ft.in	2980 (2970) 9'9" (9'9")	3285 (3275) 10'9" (10'9")	2980 (2970) 9'9" (9'9")

() ... PLUS spec.



Double-reduction final drive of spur and planetary gear sets to increase tractive effort and reduce gear tooth stresses for long final drive life. Segmented sprocket teeth are bolt-on for easy replacement.

1	COOLANT AND LUBRICANT CAPACITY (REFILL)
1 (1	CAPACITY (REFILL)

Fuel tank	109.6 U.S. gal
Coolant	9.5 U.S. gal
Engine	7.4 U.S. gal
Torque converter, transmission,	
bevel gear, and steering system 48 ltr	12.7 U.S. gal
Final drive (each side)	
D65EX-16	6.3 U.S. gal
D65EX-16 with PAT 27 ltr	7.1 U.S. gal
D65PX-16 27 ltr	7.1 U.S. gal
D65WX-16 27 ltr	7.1 U.S. gal

HYDRA

HYDRAULIC SYSTEM

Closed-center load sensing system (CLSS) designed for precise and responsive control, and for efficient simultaneous operation.

Hydraulic control units:

All spool valves externally mounted beside the hydraulic tank. Plunger type hydraulic pump with capacity (discharge flow) of **248 Itr/min** 65.5 U.S. gal/min at rated engine rpm.

Relief valve setting 27.9 MPa 285 kg/cm ² 4,050 psi
Control valves:
Spool control valves for SIGMADOZER or straight tilt dozer
Positions: Blade lift Raise, hold, lower, and float
Blade tilt

Spool control valves for power angle power tilt dozer

Positions:	Blade lift	Raise,	hold, l	ower, a	and f	loat
	Blade tilt		. Righ	t, hold,	and	left
	Blade angle		Right	t hold	and	left

 Hydraulic cylinders Double-acting, piston

	Number of	Вс	ore
	cylinders	SIGMADOZER Straight Tilt Dozer	Power Angle Power Tilt Dozer
Blade lift	2	85 mm 3.3"	90 mm 3.5"
Blade tilt	1	125 mm 4.9"	130 mm 5.1"
Blade angle	2	_	110 mm 4.3"
Ripper lift	1	125 mm 4.9"	125 mm 4.9"

Hydraulic oil capacity (refill): 55 It	r 14.	5 U.S. ga
Ripper equipment (additional volume):		
Multi-shank ripper7 It	tr 1.	8 U.S. ga



DOZER EQUIPMENT

Blade capacities are based on the SAE recommended practice J1265. Use of high tensile strength steel in moldboard for strengthened blade construction.

	Overall Length With Dozer mm ft.in	Blade Capacity m³ yd³	Blade Width x Height mm ft.in	Max. Lift Above Ground mm ft.in	Max. Drop Below Ground mm ft.in	Max. Tilt Adjustment mm ft.in	Weight Dozer equipment kg b	Ground Pressure* kPa kg/cm² psi
D65EX-16 SIGMADOZER	5490 18'0"	5.61 7.34	3410 x 1425 11'2" x 4'8"	1130 (1135) 3'8" (3'9")	505 (500) 1'8" (1'8")	870 2'10"	2390 5,270	62.9 /0.64/9.13 (64.1 /0.65/9.31)
D65EX-16 Straight Tilt Dozer	5330 17'6"	3.89 5.09	3415 x 1225 11'2" x 4'0"	1100 (1105) 3'7" (3'8")	435 (430) 1'5" (1'5")	870 2'10"	2060 4,540	61.8 /0.63/8.98 (63.0 /0.64/9.15)
D65EX-16 Power Angle Power Tilt Dozer	5790 18'12"	4.25 5.56	3870 x 1235 12'8" x 4'1"	1165 (1170) 3'10" (3'10")	700 (695) 2'4" (2'3")	500 1'8"	2960 6,530	61.6 /0.63/8.95 (62.8 /0.64/9.11)
D65EX-16 Angle Dozer	5490 18'0"	3.55 4.64	3970 x 1100 13'0" x 3'7"	1175 (1180) 3'10" (3'10")	445 (440) 1'6" (1'5")	400 1'4"	2200 4,850	62.3 /0.64/9.04 (63.5 /0.65/9.22)
D65PX-16 Straight Tilt Dozer	5680 18'8"	3.69 4.83	3970 x 1100 13'0" x 3'7"	1125 (1130) 3'8" (3'8")	540 (535) 1'9" (1'9")	890 2'11"	2100 4,630	34.2 /0.35/4.97 (34.8 /0.36/5.06)
D65PX-16 Power Angle Power Tilt Dozer	5790 18'12"	4.42 5.78	4010 x 1235 13'2" x 4'1"	1165 (1170) 3'10" (3'10")	700 (695) 2'4" (2'3")	520 1'8"	2990 6,590	42.9 /0.44/6.23 (43.7 /0.45/6.34)
D65WX-16 SIGMADOZER	5500 18'1"	5.90 7.72	3580 x 1425 11'9" x 4'8"	1130 (1135) 3'8" (3'9")	505 (500) 1'8" (1'8")	770 2'6"	2500 5,510	44.1 /0.45/6.40 (44.9 /0.46/6.52)
D65WX-16 Power Angle Power Tilt Dozer	5790 18'12"	4.42 5.78	4010 x 1235 13'2" x 4'1"	1165 (1170) 3'10" (3'10")	700 (695) 2'4" (2'3")	520 1'8"	2990 6,590	47.4 /0.48/6.87 (48.2 /0.49/7.00)

*Ground pressure shows tractor, ROPS cab, operator, standard equipment and applicable blade.

() ... PLUS spec.

10 11



Double-reduction final drive of spur and planetary gear sets to increase tractive effort and reduce gear tooth stresses for long final drive life. Segmented sprocket teeth are bolt-on for easy replacement.

COOLANT AND LUBRICANT CAPACITY (REFILL)

Fuel tank. 415 ltr Coolant. 36 ltr Engine 28 ltr	9.5 U.S. gal
Torque converter, transmission, bevel gear, and steering system	12.7 U.S. gal
D65EX-16	6.3 U.S. gal 7.1 U.S. gal 7.1 U.S. gal 7.1 U.S. gal



HYDRAULIC SYSTEM

Closed-center load sensing system (CLSS) designed for precise and responsive control, and for efficient simultaneous operation.

Hydraulic control units:

All spool valves externally mounted beside the hydraulic tank. Plunger type hydraulic pump with capacity (discharge flow) of **248 Itr/min** 65.5 U.S. gal/min at rated engine rpm.

Relief valve setting
Spool control valves for SIGMADOZER or straight tilt dozer
Positions: Blade lift Raise, hold, lower, and float Blade tilt Right, hold, and left
Spool control valves for power angle power tilt dozer Positions: Blade lift Raise, hold, lower, and float Blade tilt Right, hold, and left Blade angle Right, hold, and left
Additional control valve required for multi-shank ripper (EX, WX)

Hydraulic cylinders Double-acting, piston

	Number of	Вс	ore
	cylinders	SIGMADOZER Straight Tilt Dozer	Power Angle Power Tilt Dozer
Blade lift	2	85 mm 3.3"	90 mm 3.5"
Blade tilt	1	125 mm 4.9"	130 mm 5.1"
Blade angle	2	_	110 mm 4.3"
Ripper lift	1	125 mm 4.9"	125 mm 4.9"

Hydraulic oil capacity (refill):	14.5 U.S. gal
Ripper equipment (additional volume):	
Multi-shank ripper	1.8 U.S. gal



DOZER EQUIPMENT

Blade capacities are based on the SAE recommended practice J1265.

Use of high tensile strength steel in moldboard for strengthened blade construction.

	Overall Length With Dozer mm ft.in	Blade Capacity m³ yd³	Blade Width x Height mm ft.in	Max. Lift Above Ground mm ft.in	Max. Drop Below Ground mm ft.in	Max. Tilt Adjustment mm ft.in	Weight Dozer equipment kg lb	Ground Pressure* kPa kg/cm² psi
D65EX-16 SIGMADOZER	5490 18'0"	5.61 7.34	3410 x 1425 11'2" x 4'8"	1130 (1135) 3'8" (3'9")	505 (500) 1'8" (1'8")	870 2'10"	2390 5,270	62.9 /0.64/9.13 (64.1 /0.65/9.31)
D65EX-16 Straight Tilt Dozer	5330 17'6"	3.89 5.09	3415 x 1225 11'2" x 4'0"	1100 (1105) 3'7" (3'8")	435 (430) 1'5" (1'5")	870 2'10"	2060 4,540	61.8 /0.63/8.98 (63.0 /0.64/9.15)
D65EX-16 Power Angle Power Tilt Dozer	5790 18'12"	4.25 5.56	3870 x 1235 12'8" x 4'1"	1165 (1170) 3'10" (3'10")	700 (695) 2'4" (2'3")	500 1'8"	2960 6,530	61.6 /0.63/8.95 (62.8 /0.64/9.11)
D65EX-16 Angle Dozer	5490 18'0"	3.55 4.64	3970 x 1100 13'0" x 3'7"	1175 (1180) 3'10" (3'10")	445 (440) 1'6" (1'5")	400 1'4"	2200 4,850	62.3 /0.64/9.04 (63.5 /0.65/9.22)
D65PX-16 Straight Tilt Dozer	5680 18'8"	3.69 4.83	3970 x 1100 13'0" x 3'7"	1125 (1130) 3'8" (3'8")	540 (535) 1'9" (1'9")	890 2'11"	2100 4,630	34.2 /0.35/4.97 (34.8 /0.36/5.06)
D65PX-16 Power Angle Power Tilt Dozer	5790 18'12"	4.42 5.78	4010 x 1235 13'2" x 4'1"	1165 (1170) 3'10" (3'10")	700 (695) 2'4" (2'3")	520 1'8"	2990 6,590	42.9 /0.44/6.23 (43.7 /0.45/6.34)
D65WX-16 SIGMADOZER	5500 18'1"	5.90 7.72	3580 x 1425 11'9" x 4'8"	1130 (1135) 3'8" (3'9")	505 (500) 1'8" (1'8")	770 2'6"	2500 5,510	44.1 /0.45/6.40 (44.9 /0.46/6.52)
D65WX-16 Power Angle Power Tilt Dozer	5790 18'12"	4.42 5.78	4010 x 1235 13'2" x 4'1"	1165 (1170) 3'10" (3'10")	700 (695) 2'4" (2'3")	520 1'8"	2990 6,590	47.4 /0.48/6.87 (48.2 /0.49/7.00)

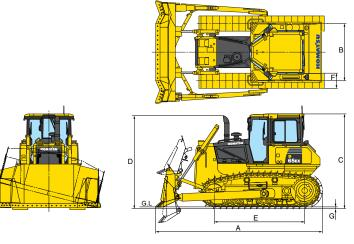
^{*}Ground pressure shows tractor, ROPS cab, operator, standard equipment and applicable blade.



	D65EX-16 Sigmadozer	D65PX-16 Straight Tilt Dozer	D65WX-16 SIGMADOZER				
Α	5490 mm 18'0"	5680 mm 18'8"	5500 mm 18'1"				
В	1880 mm 6'2"	2050 mm 6'9"	2050 mm 6'9"				
С	3155 mm 10'4" (3160 mm 10'4")	3155 mm 10'4" (3160 mm 10'4")	3155 mm 10'4" (3160 mm 10'4")				
D	3080 mm 10'1" (3085 mm 10'1")	3080 mm 10'1" (3085 mm 10'1")	3080 mm 10'1" (3085 mm 10'1")				
Ε	2980 mm 9'9" (2970 mm 9'9")	3285 mm 10'9" (3275 mm 10'9")	2980 mm 9'9" (2970 mm 9'9")				
F	510 mm 20"	915 mm 36"	760 mm 30"				
G	65 mm 2.6"	65 mm 2.6"	65 mm 2.6"				
_							

Ground clearance410 mm 1'4" (415 mm 1'4")

() ... PLUS spec.



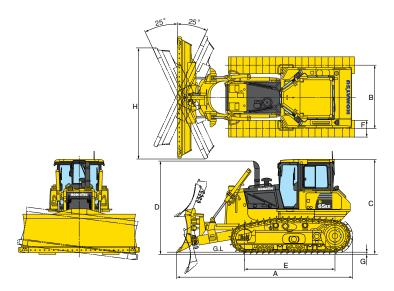
Dimension with SIGMADOZER (D65EX-16) single grouser shoe.

for PAT Dozer

	D65EX-16 PAT Dozer	D65PX-16 PAT Dozer	D65WX-16 PAT Dozer
Α	5790 mm 19'0"	5790 mm 19'0"	5790 mm 19'0"
В	2050 mm 6'9"	2230 mm 7'4"	2230 mm 7'4"
С	3155 mm 10'4" (3160 mm 10'4")	3155 mm 10'4" (3160 mm 10'4")	3155 mm 10'4" (3160 mm 10'4")
D	3080 mm 10'1" (3085 mm 10'1")	3080 mm 10'1" (3085 mm 10'1")	3080 mm 10'1" (3085 mm 10'1")
Е	2980 mm 9'9" (2970 mm 9'9")	3285 mm 10'9" (3275 mm 10'9")	2980 mm 9'9" (2970 mm 9'9")
F	560 mm 22"	760 mm 30"	760 mm 30"
G	65 mm 2.6"	65 mm 2.6"	65 mm 2.6"
Н	3545 mm 11'8"	3670 mm 12'0"	3670 mm 12'0"

Ground clearance 410 mm 1'4" (415 mm 1'4")

() ... PLUS spec.



Dimension with Power angle power tilt dozer (D65EX-16) single grouser shoe.



OPERATING WEIGHT

D65WX-16 **18900 kg** 41,670 lb (**19210 kg** 42,350 lb)

() ... PLUS spec.

11

Operating weight

Including SIGMADOZER (EX/WX) or straight tilt dozer (PX) or power angle power tilt dozer, ROPS cab, operator, standard equipment, rated capacity of lubricant, hydraulic control unit, coolant, and full fuel tank.

for PAT dozer

() ... PLUS spec.

12

^{() ...} PLUS spec.